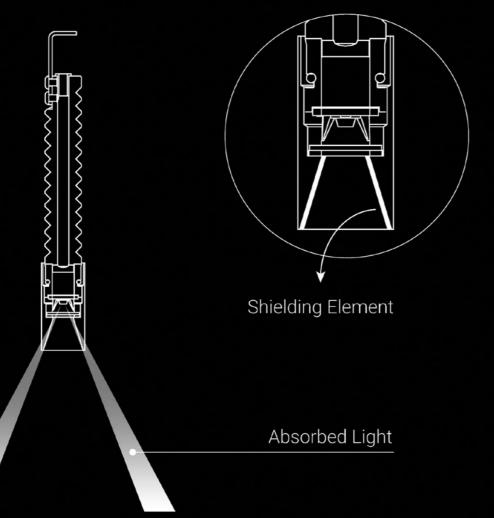
hide and give all the attention to whatever it is lighting.

Compasso d'Oro ADI Award, 2014





The Extradark system associates an optical TIR PMMA lens to an element that geometrically shields the light beam viewing angle to obtain highly uniform lighting and full beam control.

The polished black light shield is used to control the mirror reflection of the light, perfectly controlling the unified glare rating (UGR\* < 19).

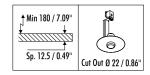
\*UGR stands for Unified Glare Rating. The rating is subject to national and European standards that set the permitted limits in working environments.

DESIGN DAVIDE GROPPI - 2010 Recessed Ceiling Lamp - Metal

The sizes are expressed in millimeters / inches.







1A2020003.27.20	5.7.1.1.5.1.1.5 2.7.0.1.	24 V DC - 9 W LED
1A2020003.30.20	CTANDADD 2000V	2700K - 679 lm - CRI > 90 3000K - 730 lm - CRI > 90
		VISIBLE HOLE Ø 25 mm - LUMINAIRE REMOVABLE FOR MAINTENANCE COMPULSORY INSTALLATION KIT NOT INCLUDED
		DRIVER NOT INCLUDED

# COMPULSORY INSTALLATION KITS

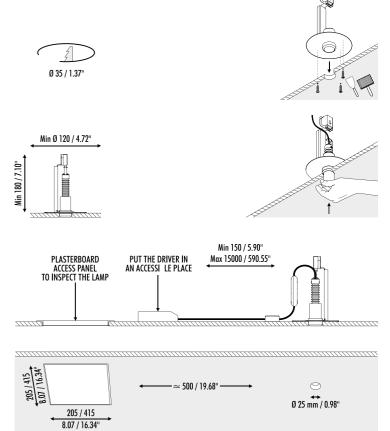
1A2170400.00.00	PLASTERBOARD FLANGE 12,5 mm PLASTERBOARD CUT-OUT Ø 35 mm
	MINIMUM SPACE FOR MOUNTING 180 mm

<sup>\*\*</sup> IP65 VERSION AVAILABLE ON REQUEST



# DIM 1 - 10 V - PUSH DRIVER DIMENSION 52 / 2.05" . 1111 / 4.37" DIM DALI DRIVER DIMENSION 52 / 2.05" . 1111 / 4.37" DIM TRIAC ON-OFF DRIVER DIMENSION . 79 / 3.11" . 124 / 4.88" CONTROLLER DIMENSION

28/1.10"



**NULLA 25 EXTRADARK** 

### COMPULSORY INSTALLATION KITS

54 / 2.12" . 170 / 6.69"

1Z0240870.24	STANDARD	DRIVER INPUT (110-127 V) 120 V - 60 Hz - OUTPUT 24 V DC - (15 W) 20 W - IP20
		PUSH DIMMABLE

1Z0241180.24	STANDARD	DRIVER INPUT (110-127 V) 120 V - 60 Hz - OUTPUT 24 V DC - (15 W) 16 W - IP20
		DALI DIMMABLE

## COMPULSORY INSTALLATION KITS FOR TRIAC DIMMING: DRIVER 1Z0240410.24 + CONTROLLER 1Z0000034

1Z0240410.24	STANDARD	DRIVER INPUT (110-127 V) 120 V - 60 Hz - OUTPUT 24 V DC - (12 W) 22 W - IP20 NOT DIMMABLE
1Z0000034	STANDARD	CONTROLLER DIMMABLE



IP20/IP65










1A1010003-27	STANDARD TITLE 24 - 2700K	MAX 500 mA DC - 5,6 W LED
1A1010003	CTANDARD TITLE 04 0000V	2700K - 357 lm - CRI > 90 / 3000K - 357 lm - CRI > 90 VISIBLE HOLE Ø 25 mm - LUMINAIRE REMOVABLE FOR MAINTENANCE
		COMPULSORY INSTALLATION KIT NOT INCLUDED DRIVER LED NOT INCLUDED (PER MIN 2 UNITS - MAX 4 UNITS)
		3 miles 20 miles 12 ( 2 miles 2 0 miles 1 0 miles)

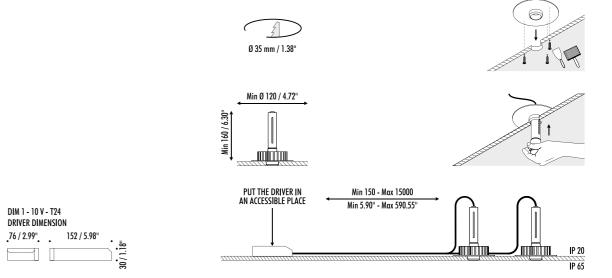
# COMPULSORY INSTALLATION KITS

52000010	STANDARD TITLE 24	DRIVER LED (PER MIN 2 UNITS - MAX 4 UNITS) INPUT 120 V - 60 Hz - OUTPUT 500 mA DC - 50 W - IP20
		INPUT 120 V - 60 Hz - OUTPUT 500 ma DC - 50 W - IP20 1-10 V DIMMABLE





LUMINAIRE REMOVABLE FOR MAINTENANCE



**NULLA 25 T24** 

## COMPULSORY INSTALLATION KITS

18250003	PLASTERBOARD FLANGE 12,5 mm
	PLASTERBOARD CUT-OUT Ø 35 mm MINIMUM SPACE FOR MOUNTING 160 mm