Type: BAMBOO FOREST

Name: Pendent light ID: US1327

Designed by: Fumie Shibata Desing SS company



Description

Bamboo Forest by Fumie Shibata draws inspiration from the vertical contours rising up in stands of bamboo. Conceived to evoke a unique atmospheric ambience, the handsculpted glass forms a bamboo stalk complete with the typical nodal ring, where the material thickens, creating a soft accent in the form of subtle shadows. With different types and varying positions of the node on the stalks, thanks to which the origins of the collection are at once recognizable, compositions of multiple lights transform the interior into a sanctuary replete with the soothing tranquillity of a natural bamboo forest. The lights also work well as solitary pieces. A diffusor with 90% transparency bends the light and creates a striking accent in the interior. The lights in the Bamboo Forest collection come in six different types and are available in either opaline or brown or light grey smoke glass. The innovative BROKIS connector enhances the overall variability of the lights by simplifying not only installation of large sets but also maintenance and cleaning. Furthermore, the connectors make it easy to rearrange the lights for a refreshing new lumiscape any time the mood strikes. Bamboo Forest is unique for the unusual shape of the lights as well as for the possibilities the collection offers in creating both original combinations and single-point accent lighting in interior spaces.



Tech. description

The pendant comprises an outer dural fixture housing an LED module, an inner dural fixture, a diffusor, and a glass shade anchored between the two fixtures via a threaded connection. The pendant is hung from a metal ceiling canopy containing the electronics by means of the power cable fitted with a BROKIS connector.

Colours options: https://brokis.sharepoint.com/:b:/s/brokis sp/EX3qfddp-y9EgN 8QdnLCYMBgWb2BN-j2Bp D4EtqFCaLA

CONSTRUCTION SPECIFICATION

Weight: 7.5 lb
Construction material: glass, metal
Cord length [in]: 86.61
Mounting: Ceiling
Environment: Dry

DIMENSIONS [in]



ELECTRICAL SPECIFICATION

 Input voltage [V]:
 100 - 240 V

 Freqvency [Hz]:
 50-60 Hz


 Max. power [W]:
 7.7 W

 Coverage IP:
 20









CM16714

Type
Lamp wattage [W]
Input voltage [V]
Energy class
Flux [Im]
Light colour [K]
CRI
Dimmable


DATASHEET FIXING



INNER FIXTURE

Dimensions O x w [in] Weight [lb] Material

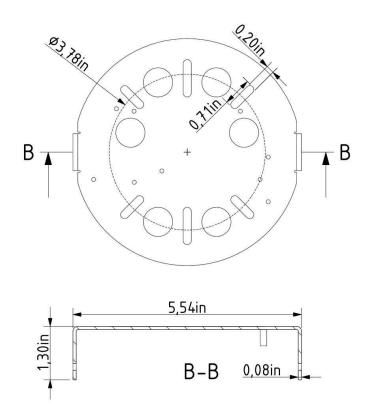
6.96 x 1.97 " 2.65 lb metal



Drawing

Ø6,69in Ø5,91in 0,08in 1,97in A-A

Hole placement



BROKIS S.R.O.

ŠPANIELOVA 1315/25

CZECH REPUBLIC

Type: BAMBOO FOREST

Name: Pendent light ID: US1328

Designed by: Fumie Shibata Desing SS company



Download

Description

Bamboo Forest by Fumie Shibata draws inspiration from the vertical contours rising up in stands of bamboo. Conceived to evoke a unique atmospheric ambience, the handsculpted glass forms a bamboo stalk complete with the typical nodal ring, where the material thickens, creating a soft accent in the form of subtle shadows. With different types and varying positions of the node on the stalks, thanks to which the origins of the collection are at once recognizable, compositions of multiple lights transform the interior into a sanctuary replete with the soothing tranquillity of a natural bamboo forest. The lights also work well as solitary pieces. A diffusor with 90% transparency bends the light and creates a striking accent in the interior. The lights in the Bamboo Forest collection come in six different types and are available in either opaline or brown or light grey smoke glass. The innovative BROKIS connector enhances the overall variability of the lights by simplifying not only installation of large sets but also maintenance and cleaning. Furthermore, the connectors make it easy to rearrange the lights for a refreshing new lumiscape any time the mood strikes. Bamboo Forest is unique for the unusual shape of the lights as well as for the possibilities the collection offers in creating both original combinations and single-point accent lighting in interior spaces.



Tech. description

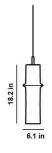
The pendant comprises an outer dural fixture housing an LED module, an inner dural fixture, a diffusor, and a glass shade anchored between the two fixtures via a threaded connection. The pendant is hung from a metal ceiling canopy containing the electronics by means of the power cable fitted with a BROKIS connector.

Colours options: https://brokis.sharepoint.com/:b:/s/brokis_sp/ETinE87m5LpFrTs9QTjEyBAB3nk3hPu52y0wg_ITgCaZJg

CONSTRUCTION SPECIFICATION

Weight: 7.7 lb
Construction material: glass, metal
Cord length [in]: 86.61
Mounting: Ceiling
Environment: Dry

DIMENSIONS [in]



ELECTRICAL SPECIFICATION


Input voltage [V]: 100 - 240 V
Freqvency [Hz]: 50-60 Hz
Max. power [W]: 7.7 W
Coverage IP: 20
Light source: LED module

CERTIFICATIONS









CM16714


Type
Lamp wattage [W]
Input voltage [V]
Energy class
Flux [Im]
Light colour [K]
CRI
Dimmable

DATASHEET FIXING




INNER FIXTURE

Dimensions O x w [in] Weight [lb] Material 6.96 x 1.97 " 2.65 lb metal



Drawing

Hole placement



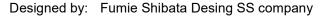
BROKIS S.R.O.

ŠPANIELOVA 1315/25

CZECH REPUBLIC

Type: BAMBOO FOREST

Name: Pendent light ID: US1329





Download

Description

Bamboo Forest by Fumie Shibata draws inspiration from the vertical contours rising up in stands of bamboo. Conceived to evoke a unique atmospheric ambience, the handsculpted glass forms a bamboo stalk complete with the typical nodal ring, where the material thickens, creating a soft accent in the form of subtle shadows. With different types and varying positions of the node on the stalks, thanks to which the origins of the collection are at once recognizable, compositions of multiple lights transform the interior into a sanctuary replete with the soothing tranquillity of a natural bamboo forest. The lights also work well as solitary pieces. A diffusor with 90% transparency bends the light and creates a striking accent in the interior. The lights in the Bamboo Forest collection come in six different types and are available in either opaline or brown or light grey smoke glass. The innovative BROKIS connector enhances the overall variability of the lights by simplifying not only installation of large sets but also maintenance and cleaning. Furthermore, the connectors make it easy to rearrange the lights for a refreshing new lumiscape any time the mood strikes. Bamboo Forest is unique for the unusual shape of the lights as well as for the possibilities the collection offers in creating both original combinations and single-point accent lighting in interior spaces.



Tech. description


The pendant comprises an outer dural fixture housing an LED module, an inner dural fixture, a diffusor, and a glass shade anchored between the two fixtures via a threaded connection. The pendant is hung from a metal ceiling canopy containing the electronics by means of the power cable fitted with a BROKIS connector.

Colours options: https://brokis.sharepoint.com/:b:/s/brokis sp/Eb1j0MJz7cBLpst9Axe45soBfjzac6OFt1nxvQmrl3pCZQ

CONSTRUCTION SPECIFICATION

Weight: 7.7 lb
Construction material: glass, metal
Cord length [in]: 86.61
Mounting: Ceiling
Environment: Dry

DIMENSIONS [in]



ELECTRICAL SPECIFICATION

 Input voltage [V]:
 100 - 240 V

 Freqvency [Hz]:
 50-60 Hz


 Max. power [W]:
 7.7 W

 Coverage IP:
 20









CM16714


Type
Lamp wattage [W]
Input voltage [V]
Energy class
Flux [Im]
Light colour [K]
CRI
Dimmable

DATASHEET FIXING




INNER FIXTURE

Dimensions O x w [in] Weight [lb] Material 6.96 x 1.97 " 2.65 lb metal



Drawing

Hole placement



BROKIS S.R.O.

ŠPANIELOVA 1315/25

CZECH REPUBLIC

Type: BAMBOO FOREST

Name: Pendent light ID: US1330





Download

Description

Bamboo Forest by Fumie Shibata draws inspiration from the vertical contours rising up in stands of bamboo. Conceived to evoke a unique atmospheric ambience, the handsculpted glass forms a bamboo stalk complete with the typical nodal ring, where the material thickens, creating a soft accent in the form of subtle shadows. With different types and varying positions of the node on the stalks, thanks to which the origins of the collection are at once recognizable, compositions of multiple lights transform the interior into a sanctuary replete with the soothing tranquillity of a natural bamboo forest. The lights also work well as solitary pieces. A diffusor with 90% transparency bends the light and creates a striking accent in the interior. The lights in the Bamboo Forest collection come in six different types and are available in either opaline or brown or light grey smoke glass. The innovative BROKIS connector enhances the overall variability of the lights by simplifying not only installation of large sets but also maintenance and cleaning. Furthermore, the connectors make it easy to rearrange the lights for a refreshing new lumiscape any time the mood strikes. Bamboo Forest is unique for the unusual shape of the lights as well as for the possibilities the collection offers in creating both original combinations and single-point accent lighting in interior spaces.



Tech. description

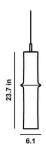
The pendant comprises an outer dural fixture housing an LED module, an inner dural fixture, a diffusor, and a glass shade anchored between the two fixtures via a threaded connection. The pendant is hung from a metal ceiling canopy containing the electronics by means of the power cable fitted with a BROKIS connector.

Colours options: https://brokis.sharepoint.com/:b:/s/brokis sp/EcFwVg7-E09Pk8Nt4c6HS7QBmYRxGXq85oZwblycrqLXyQ

CONSTRUCTION SPECIFICATION

Weight: 9.26 lb
Construction material: glass, metal
Cord length [in]: 86.61
Mounting: Ceiling
Environment: Dry

DIMENSIONS [in]



ELECTRICAL SPECIFICATION

 Input voltage [V]:
 100 - 240 V

 Freqvency [Hz]:
 50-60 Hz


 Max. power [W]:
 7.7 W

 Coverage IP:
 20









CM16714


Type
Lamp wattage [W]
Input voltage [V]
Energy class
Flux [Im]
Light colour [K]
CRI
Dimmable

DATASHEET FIXING




INNER FIXTURE

Dimensions O x w [in] Weight [lb] Material 6.96 x 1.97 " 2.65 lb metal



Drawing

Hole placement



BROKIS S.R.O.

ŠPANIELOVA 1315/25

CZECH REPUBLIC

Type: BAMBOO FOREST

Name: Pendent light ID: US1331

Designed by: Fumie Shibata Desing SS company



Download

Description

Bamboo Forest by Fumie Shibata draws inspiration from the vertical contours rising up in stands of bamboo. Conceived to evoke a unique atmospheric ambience, the handsculpted glass forms a bamboo stalk complete with the typical nodal ring, where the material thickens, creating a soft accent in the form of subtle shadows. With different types and varying positions of the node on the stalks, thanks to which the origins of the collection are at once recognizable, compositions of multiple lights transform the interior into a sanctuary replete with the soothing tranquillity of a natural bamboo forest. The lights also work well as solitary pieces. A diffusor with 90% transparency bends the light and creates a striking accent in the interior. The lights in the Bamboo Forest collection come in six different types and are available in either opaline or brown or light grey smoke glass. The innovative BROKIS connector enhances the overall variability of the lights by simplifying not only installation of large sets but also maintenance and cleaning. Furthermore, the connectors make it easy to rearrange the lights for a refreshing new lumiscape any time the mood strikes. Bamboo Forest is unique for the unusual shape of the lights as well as for the possibilities the collection offers in creating both original combinations and single-point accent lighting in interior spaces.



Tech. description


The pendant comprises an outer dural fixture housing an LED module, an inner dural fixture, a diffusor, and a glass shade anchored between the two fixtures via a threaded connection. The pendant is hung from a metal ceiling canopy containing the electronics by means of the power cable fitted with a BROKIS connector.

Colours options: https://brokis.sharepoint.com/:b:/s/brokis sp/EacyuvDceIFPhg0oeMoL43UBZCzOG2Lkb3K19qyFfr9 jA

CONSTRUCTION SPECIFICATION

Weight: 9.26 lb
Construction material: glass, metal
Cord length [in]: 86.61
Mounting: Ceiling
Environment: Dry

DIMENSIONS [in]



ELECTRICAL SPECIFICATION

 Input voltage [V]:
 100 - 240 V

 Freqvency [Hz]:
 50-60 Hz


 Max. power [W]:
 7.7 W

 Coverage IP:
 20









CM16714

Type
Lamp wattage [W]
Input voltage [V]
Energy class
Flux [Im]
Light colour [K]
CRI
Dimmable


DATASHEET FIXING



INNER FIXTURE

Dimensions O x w [in] Weight [lb] Material


6.96 x 1.97 " 2.65 lb metal



Drawing

Ø6,69in Ø5,91in 0,08in 1,97in A-A

Hole placement



Type: BAMBOO FOREST

Name:

ID: US1332

Designed by: Fumie Shibata Desing SS company



Download

Description

Bamboo Forest by Fumie Shibata draws inspiration from the vertical contours rising up in stands of bamboo. Conceived to evoke a unique atmospheric ambience, the handsculpted glass forms a bamboo stalk complete with the typical nodal ring, where the material thickens, creating a soft accent in the form of subtle shadows. With different types and varying positions of the node on the stalks, thanks to which the origins of the collection are at once recognizable, compositions of multiple lights transform the interior into a sanctuary replete with the soothing tranquillity of a natural bamboo forest. The lights also work well as solitary pieces. A diffusor with 90% transparency bends the light and creates a striking accent in the interior. The lights in the Bamboo Forest collection come in six different types and are available in either opaline or brown or light grey smoke glass. The innovative BROKIS connector enhances the overall variability of the lights by simplifying not only installation of large sets but also maintenance and cleaning. Furthermore, the connectors make it easy to rearrange the lights for a refreshing new lumiscape any time the mood strikes. Bamboo Forest is unique for the unusual shape of the lights as well as for the possibilities the collection offers in creating both original combinations and single-point accent lighting in interior spaces.



Tech. description

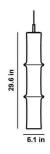
The pendant comprises an outer dural fixture housing an LED module, an inner dural fixture, a diffusor, and a glass shade anchored between the two fixtures via a threaded connection. The pendant is hung from a metal ceiling canopy containing the electronics by means of the power cable fitted with a BROKIS connector.

Colours options: https://brokis.sharepoint.com/:b:/s/brokis sp/ERnFAzsY9SNAj3CUogG8UCABiTzWyXNiyheZoNVwRFY7PQ

CONSTRUCTION SPECIFICATION

Weight: 9.7 lb
Construction material: glass, metal
Cord length [in]: 86.61
Mounting: Ceiling
Environment: Dry

DIMENSIONS [in]



ELECTRICAL SPECIFICATION

 Input voltage [V]:
 100 - 240 V

 Freqvency [Hz]:
 50-60 Hz


 Max. power [W]:
 7.7 W

 Coverage IP:
 20









CM16714

Type
Lamp wattage [W]
Input voltage [V]
Energy class
Flux [Im]
Light colour [K]
CRI
Dimmable


DATASHEET FIXING



INNER FIXTURE

Dimensions O x w [in] Weight [lb] Material

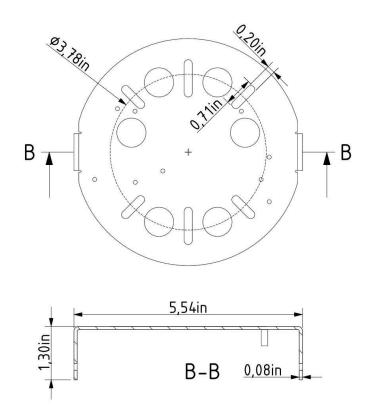
6.96 x 1.97 " 2.65 lb metal



Drawing

Ø6,69in Ø5,91in 0,08in 1,97in A-A

Hole placement



BROKIS S.R.O.

ŠPANIELOVA 1315/25

CZECH REPUBLIC