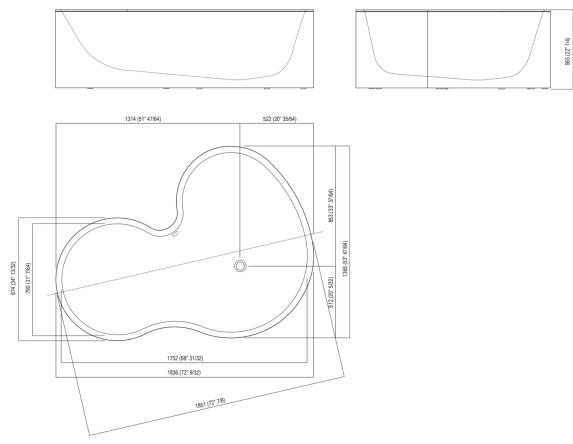




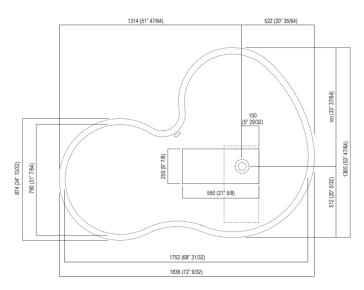
Main dimensions







Dimensions for recess



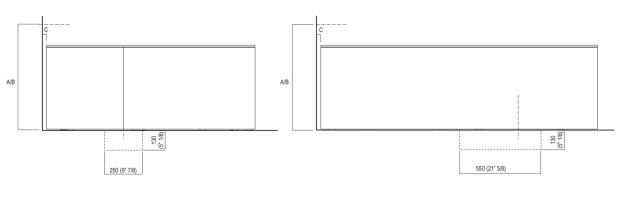
Per un corretto posizionamento del pozzetto e della rubinetteria è necessario utilizzare la dima in cartone con sagoma uguale al profilo superiore della vasca.

For a correct positioning of the recess and the tap it is necessary to use the carton template with the shape of the upper rim of the bathtub.





### Dimensions for wall mounted taps



			A*	B**	С	Per u della
-	FEZ	(ARUB050000L, ARUB051000L, ARUB150000C,	700 (27"1/2)	-	20 (25/32")	in car vasca For a tap it with th
		ARUB151000C, ARUB1089S, ARUB190000C,				
		ARUB191000C, ARUB1091S)				
	MEMORY	(ARUB1076S, ARUB1077S, ARUB1040S)	700 (27"1/2)	-	20 (25/32")	
	SQUARE	(ARUB0932N, ARUB0933N, ARUB1117)	-	700 (27"1/2)	20 (25/32")	
	SQUARE	(ARUB1118)	-	700 (27"1/2)	120 (4"23/32)	
	SEN	(ASEN0912V)	-	700 (27"1/2)	20 (25/32")	

Per un corretto posizionamento del pozzetto e lella rubinetteria è necessario utilizzare la dima n cartone con sagoma uguale al profilo della rasca.

For a correct positioning of the recess and the tap it is necessary to use the carton template with the shape of the bathtub.

inserasse gruppo / axial distance for tap
filo inferiore gruppo / Tap's lower edge





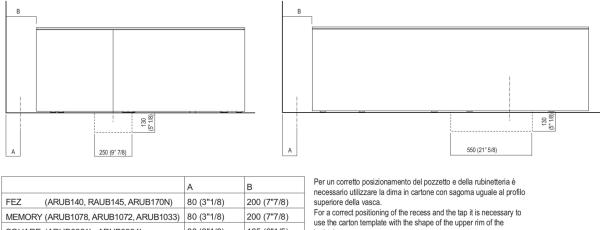
#### Dimensions for freestanding spouts

SQUARE (ARUB0961L, ARUB0934L,

(ASEN0911)

SEN

ARUB0935NL, ARUB0936NL, ARUB0952L, ARUB1024N, ARUB1112, ARUB1115)



165 (6"1/5)

165 (6"1/5)

80 (3"1/8)

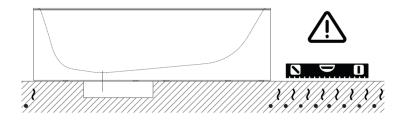
80 (3"1/8)

bathtub.





Note



La vasca deve essere installata su un pavimento perfettamente piano. The bathtub must be positioned on a flat floor surface.

E' necessario predisporre a pavimento un pozzetto. It is necessary to prepare a recess in the floor.

Evitare di realizzare impianti di riscaldamento nell'area sottostante la vasca. Avoid the installation of floor heating plants in the area under the bathtub.