



Over countertop washbasin with waste ACER1098\_

Benedini Associati, 2014

Over countertop washbasin in Cristalplant® biobased or marble.





Shaped over countertop washbasin in white Cristalplant® biobased or in white Carrara marble, grey carnic marble, black Marquina marble, green Alpi marble or Emperador dark marble; without tap hole and overflow. Waste included with cap flush with the washbasin's inner surface, in the same finish like the washbasin.

Height:	18 cm	7" 1/8 inches
Width:	63.3 cm	24" 59/64 inches
Weight:	12 kg	26 lbs
Depth:	39.6 cm	15" 19/32 inches
Packaging:	70 x 45 x 28 cm	27" 1/2 x 17" 3/4 x 11" inches
Total weight:	14 kg	30 lbs

Note: The washbasin is also available in stone or marble types on demand. Price to be calculated. The above measurements refer to the Cristalplant® biobased version, for the marble version the measurements are: Weight: 33 lbsPackaging:  $27" 1/2 \times 17" 3/4 \times 11"$ Gross weight: 55 lbs



White

White Carrara

Grey Carnico

Black Marquina



Green Alpi

Dark Emperador

#### Materials



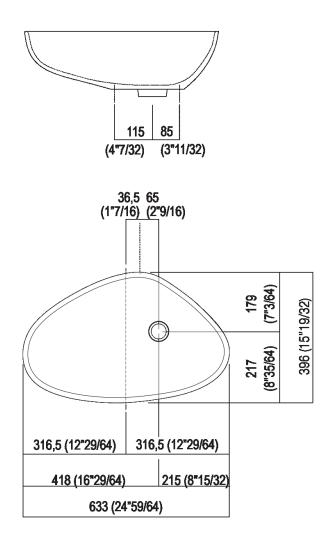
Cristalplant® biobased

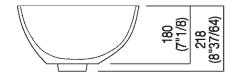
Marble





#### Main dimensions

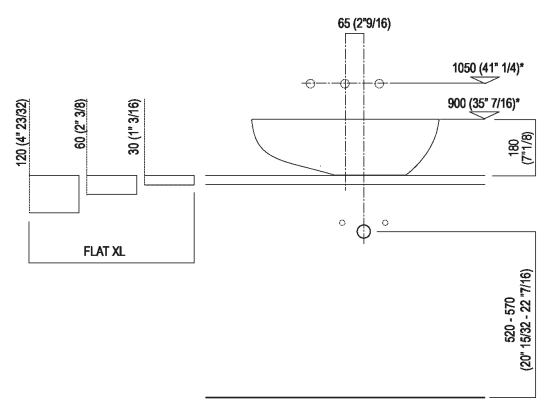








#### Installation notes: on self-bearing countertop

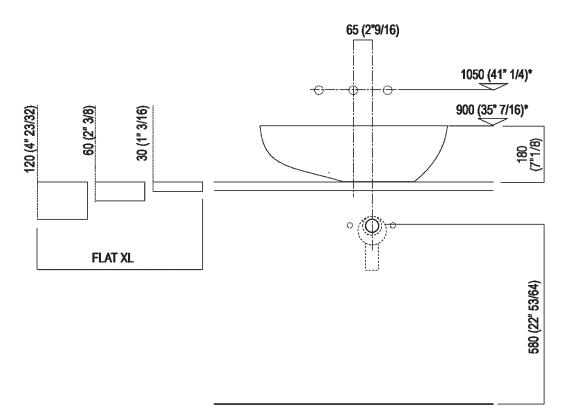


Scarico per sifone a bottiglia Drain for bottle trap





### Installation notes: on self-bearing countertop

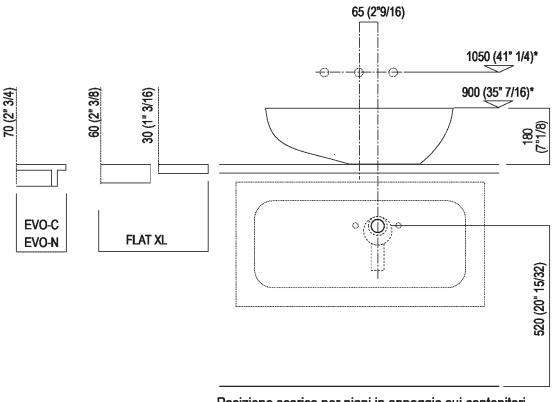


Scarico per sifone ad incasso Drain for concealed waste trap





#### Installation notes: on countertop to be resede on cabinets



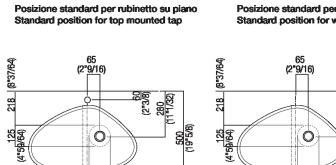
Posizione scarico per piani in appoggio sui contenitori Drain position for top on storage units





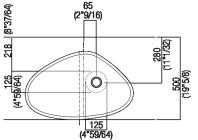
Holes for countertop washbasins and top mounted taps for top

### PIANO cm 50 / COUNTERTOP cm 50

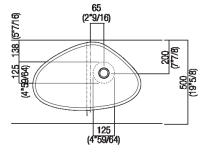


125 (4\*59/64)

Posizione standard per rubinetto a parete Standard position for wall mounted tap



Posizione speciale per rubinetto Sen a parete e Square con bocca curva Special position for wall mounted tap Sen and Square white curved spout



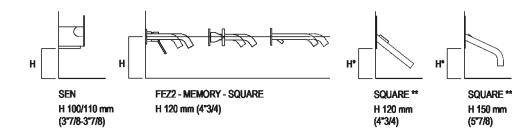




Tap position, recommended height

### **POSIZIONE RUBINETTERIA / TAP POSITION**

Altezza consigliata / Recommended height



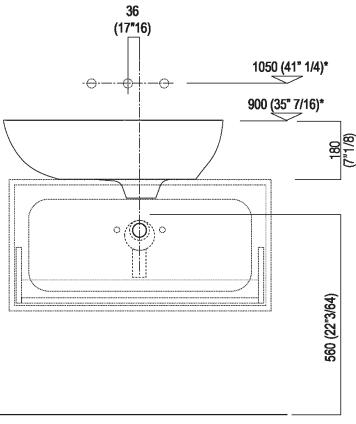
Filo superiore lavabo Upper wasbasin edge

\* ARUB1009D - ARUB1009C: H + 25 mm (1") \*\* Ad esaurimento/ While stocks last





### Installation notes: on casing H 40 cm Lato

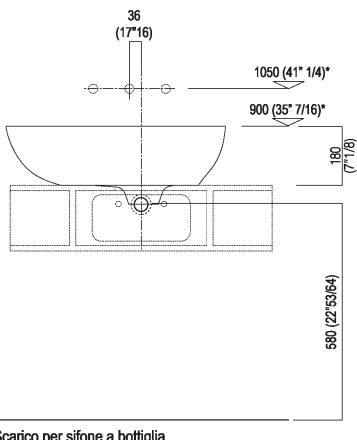


Scarico per sifone a bottiglia o ad incasso Drain for bottle trap or concealed waste trap





### Installation notes: on casing H 20 cm Lato



Scarico per sifone a bottiglia Drain for bottle trap