
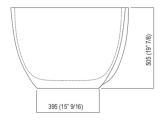


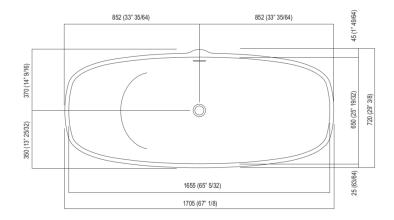
TECH SHEET BATHTUBS FREE-STANDING NORMAL AVAS0910Z



Main dimensions





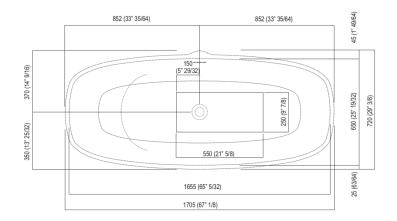




TECH SHEET BATHTUBS FREE-STANDING NORMAL AVAS0910Z



Dimensions for recess





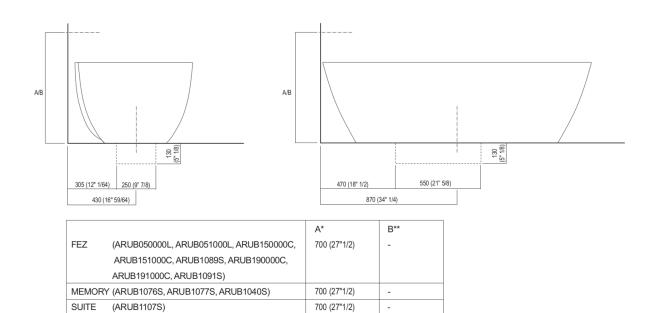
TECH SHEET BATHTUBS FREE-STANDING NORMAL AVAS0910Z

700 (27"1/2)

700 (27"1/2)



Dimensions for wall mounted taps



SQUARE (ARUB0932N, ARUB0933N)

(ASEN0912V)

SEN

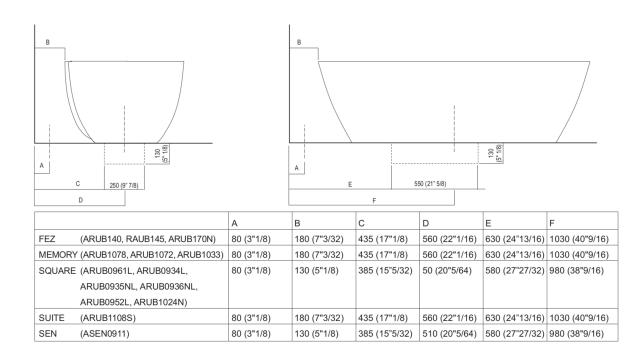
inserasse gruppo / axial distance for tap
 filo inferiore gruppo / Tap's lower edge



TECH SHEET BATHTUBS FREE-STANDING NORMAL AVAS0910Z



Dimensions for freestanding spouts

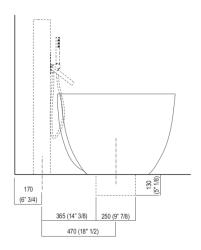


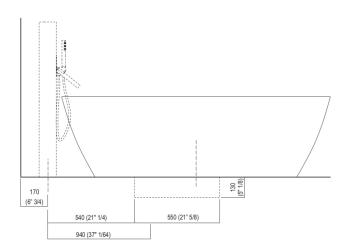


TECH SHEET BATHTUBS FREE-STANDING NORMAL AVAS0910Z



Dimensions for tap support



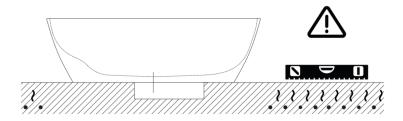




TECH SHEET BATHTUBS FREE-STANDING NORMAL AVAS0910Z



Note



La vasca deve essere installata su un pavimento perfettamente piano. The bathtub must be positioned on a flat floor surface.

E' necessario predisporre a pavimento un pozzetto. It is necessary to prepare a recess in the floor.

Evitare di realizzare impianti di riscaldamento nell'area sottostante la vasca. Avoid the installation of floor heating plants in the area under the bathtub.