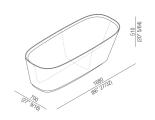




Bathtubs Neb AVAS1095

Benedini Associati, 2018

Bathtub



Finishes



White



White/dark grey



White/light grey



Bathtub in white Cristalplant® or two colourd (exterior in dark grey RAL7021 or light grey RAL 7044); with overflow hole, without tap holes; taps can be wall or floor mounted. It is fitted with a waste with cap in white Cristalplant® .MET0725C (also suitable for bathtubs in display). The two-coloured model can be made in colours chosen by the client with a surcharge of 15% on the price of the two-coloured finish. For an easier installation of the bathtubs we recommend to use the template for the positioning of the waste trap AKITPZVAS

Materials used: Cristalplant® biobased.

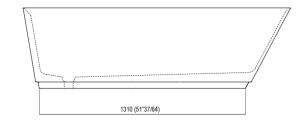
Width:	70.0 cm	inches
Height:	51.0 cm	20"5/64 inches
Lenght:	169.8 cm	66"27/32 inches
Capacity:	300.0	79 gal
Weight:	76.0 kg	168 lbs
Packaging measurements:	100 x 200 x 82 cm	39"3/8 x 78"3/4 x 32"1/4 inches
Weight with packaging:	168.0 kg	304 lbs

www.agapedesign.it Agape srl © 2019 − Page 1

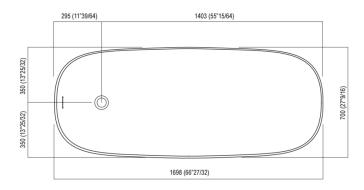




Main dimensions



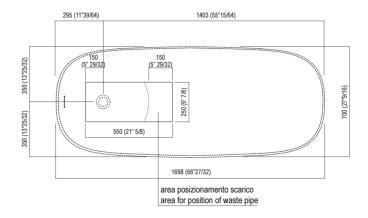








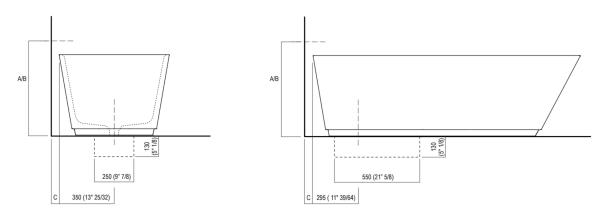
Dimensions for recess







Installation notes: wall mounted tap



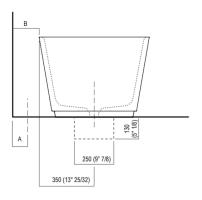
		A*	B**	С
FEZ	ARUB050000L, ARUB051000L, ARUB150000C,	660 (25" 63/64)	-	50 (1"31/32)
	ARUB151000C, ARUB190000C, ARUB191000C,			
MEMORY	ARUB1076, ARUB1077, ARUB1040, ARUB1089, ARUB1091	660 (25" 63/64)		150 (5"29/32)
SQUARE	ARUB0932N, ARUB0933N, ARUB1117	-	640 (25" 13/64)	50 (1"31/32)
SQUARE	ARUB1118	660 (25" 63/64)	-	150 (5"29/32)
SEN	ASEN0912V	-	660 (25"63/64)	50 (1"31/32)

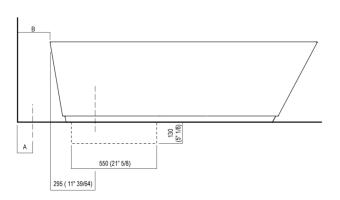
interasse gruppo / axial distance for tap filo inferiore gruppo / Tap's lower edge





Installation notes: floor-mounted t





	А	В
SEN (ASEN0911,ASEN0977)	80 (3"1/8)	130 (5"1/8)
SQUARE (ARUB1112-ARUB1115)	80 (3"1/8)	200 (7"7/8)
FEZ (ARUB140,ARUB141,ARUB145,ARUB147, ARUB170)	80 (3"1/8)	165 (6" 1/2)
MEMORY (ARUB1033,ARUB1078)	80 (3"1/8)	165 (6" 1/2)





Note



La vasca deve essere installata su un pavimento perfettamente piano. The bathtub must be positioned on a flat floor surface.

E' necessario predisporre a pavimento un pozzetto. It is necessary to prepare a recess in the floor.

Evitare di realizzare impianti di riscaldamento nell'area sottostante la vasca. Avoid the installation of floor heating plants in the area under the bathtub.